
# Trefle Newly designed biliary cytology brush for biopsy



### Biliary Cytology brush for Biopsy "Trefle"

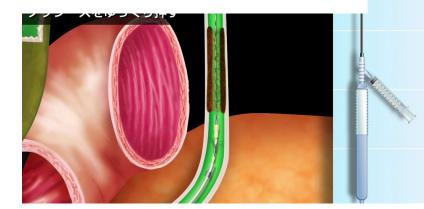
## **Approach of New Device for diagnosis for Bile Duct Stricture**

#### Intended for use

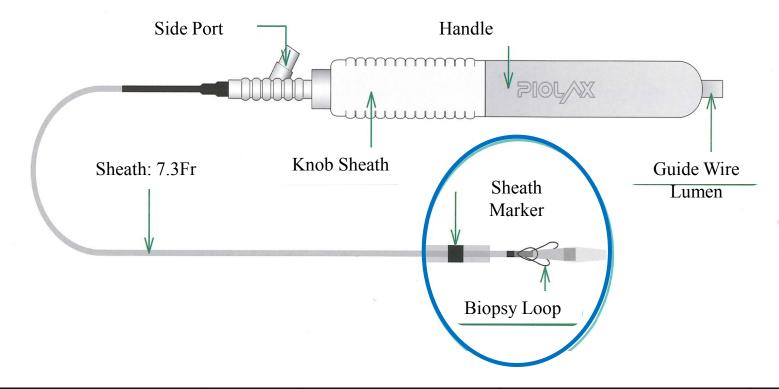
Trefle harvests the cells and tissue fragment off from Stenosis site of Pancreatic duct (bile duct) for using diagnosis.

- 3 Key Points of "Trefle"
- Use by Guide wire guided
- Scratching by not Brush, metallic loops.
- Not only brushing tissues and collecting tissues cam be performed for tissue diagnosis.





## Product Feature



Catalog No.	Sheath outer Diameter	Length	Maximum Diameter of Guidewire	Number of loop in Biopsy	Deployment Diameter of Loop in Biopsy
PB7-3L5S	2.45mm (7.3Fr)	1950mm	0.89mm (0.035inch)	3	4.5mm